

# PowerStor Series® SS Single-Wall Indirect Water Heater



SS-50-L

### The PowerStor Series® SS Models Feature:

- Stainless Steel Tank and Heat Exchanger—Made from chromium molybdenum titanium ferritic 444 stainless steel alloy.
- Stainless Steel Heat Exchanger—Single-wall 1" (25mm) O.D. stainless steel coil. Maximum supply temperature from the boiler must not exceed 240°F (116°C).
- Factory-Installed Hydrojet® Total Performance System—Sediment reducing device that also increases first hour rating of hot water while minimizing temperature build-up in tank (excluding SS-120-L).
- Immersed Adjustable Aquastat Supplied with a fast acting immersion aquastat for automatic temperature control (adjustable from 80-160°F / 27-71°C).
- Supply and Return Connections—1" (25mm) NPT female connections are located on the front for both the boiler supply and boiler return.
- Insulation System—2" (51mm) Non-CFC foam insulation covers the sides and top of the tank, reducing heat loss. This results in less energy consumption, improved efficiencies, and jacket rigidity.
- Potable Water Connections 3/4" (19mm) NPT (1" (25mm) NPT on SS-120-L).
- T&P Relief Valve—Included.
- Low Restrictive Brass Drain Valve Durable tamper proof design (excluding the SS-120-L).
- AHRI Certified These water heaters are rated by the Air-Conditioning, Heating, and Refrigeration Institute to provide accurate performance data within the standards of the certification. This certification provides a recognized standard for proper comparison of hydronic appliances.









Limited Lifetime Tank and Heat Exchanger Warranties / 6-Year Limited Warranty on Component Parts. 5-Year Limited Tank Warranties on Commercial Models / 1-Year Limited Warranty of Component Parts.

For more information on warranty, please visit www.bradfordwhite.com For products installed in USA, Canada, and Puerto Rico. Some states do not allow limitations on warranties. See complete copy of the warranty included with the heater.

## PowerStor Series SS Single-Wall Indirect Water Heater

## **PowerStor Series® SS Models**

Model Number	Capa U.S. Gal.	acity Imp. Gal.	A Floor to Top of Heater in.	B Jacket Dia. in.	C Floor to T&P Conn. in.	D Floor to Hot Water Conn. in.	E Floor to Cold Water Conn. in.	F Floor to Exchanger Outlet in.	G Floor to Exchanger Inlet in.	H Floor to Aquastat in.	Approx. Shipping Weight Ibs.
SS-30-L	29	24	31 5/8	24	221/2	321/2	32 1/2	10	225/8	161/2	75
SS-40-L	38	31	38 1/4	24	291/8	387/8	387/8	10	243/4	183/4	91
SS-50-L	50	42	48	24	393/4	487/8	487/8	10	291/4	191/2	103
SS-75-L	73	60	65 <sup>5</sup> / <sub>8</sub>	24	56 <sup>1</sup> / <sub>2</sub>	66 <sup>1</sup> / <sub>4</sub>	66 <sup>1</sup> / <sub>4</sub>	10	335/8	19¹/₂	142
SS-120-L	111	92	633/8	301/4	653/4	531/2	211/16	113/4	40	313/8	217

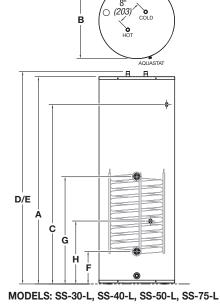
Model Number	Capacity	A Floor to Top of Heater mm.	B Jacket Dia. mm.	C Floor to T&P Conn. mm.	D Floor to Hot Water Conn. mm.	E Floor to Cold Water Conn. mm.	F Floor to Exchanger Outlet mm.	G Floor to Exchanger Inlet mm.	H Floor to Aquastat mm.	Approx. Shipping Weight kg.
SS-30-L	110	803	610	572	826	826	254	575	419	34
SS-40-L	142	972	610	740	987	987	254	629	476	41
SS-50-L	189	1219	610	1010	1241	1241	254	743	495	47
SS-75-L	274	1667	610	1435	1683	1683	254	854	495	64
SS-120-L	420	1610	768	1670	1359	68	299	1016	797	98

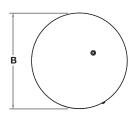
#### **AHRI Certified Water Heater Ratings**

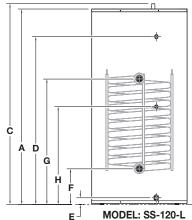
(mm)

Model Number	First Hour Delivery Rating Gal./Hr.	Continuous Draw @135°F Gal./Hr.	Standby Heat Loss Rating °F/Hr.	Minimum Heat Required Rate BTU/Hr.	Minimum Heat Source Flow Rate Gal./Min.	Model Number	First Hour Delivery Rating Liters/Hr.	Continuous Draw @57°C Liters/Hr.	Standby Heat Loss Rating °C/Hr.	Minimum Heat Required Rate kW/Hr.	Minimum Heat Source Flow Rate Liters/Min.
SS-30-L	179	160	0.8	105,000	14.0	SS-30-L	678	606	0.44	30.8	53.0
SS-40-L	237	209	0.6	135,000	14.0	SS-40-L	897	791	0.33	39.6	53.0
SS-50-L	269	229	0.5	145,000	14.0	SS-50-L	1018	867	0.27	40.5	53.0
SS-75-L	367	307	0.4	193,000	14.0	SS-75-L	1389	1162	0.22	56.6	53.0
SS-120-L	409	319	0.3	199,000	9.0	SS-120-L	1548	1208	0.16	58.3	34.0

NOTE: These certified ratings were obtained with a heat source output and flow rate as specified and a 180°F (82°C) boiler water supply temperature. Other results will be obtained under different conditions.







Heat Exchanger Head Loss								
Model	GPM	Ft. of Hd. Loss						
SS-30-L & SS-40-L		0.2						
SS-50-L	2	0.2						
SS-75-L	2	0.1						
SS-120-L		0.2						
SS-30-L & SS-40-L		1.1						
SS-50-L	5	1.4						
SS-75-L	3	0.8						
SS-120-L		1.4						
SS-30-L & SS-40-L		2.8						
SS-50-L	8	3.6						
SS-75-L		2.1						
SS-120-L		3.5						
SS-30-L & SS-40-L		4.4						
SS-50-L	10	5.6						
SS-75-L	10	3.3						
SS-120-L		5.5						

### General

All units are certified at 300 PSI (2068 kPa) test pressure and 150 PSI working pressure (1034 kPa). All potable water connections are 3/4" (19mm) NPT (1" (25mm) NPT on SS-120).

## Dimensions and specifications subject to change without notice in accordance with our policy of continuous product improvement.

Toxic chemicals, such as those used for boiler treatment, shall NEVER be introduced into the potable water side. The potable side of this unit may NEVER be connected to any existing heating system or component(s) previously used with a non-potable water heating appliance. The heat exchanger side of the unit may be used in space heating applications.

- BRADFORD WHITE IS -



**Sales: 800-523-2931** ■ Fax 215-641-1612

24/7 Technical Support: 800-334-3393 

Email techserv@bradfordwhite.com

Products made by Bradford White are manufactured in the United States using the finest raw materials and components from around the world.